USING THE LEARNING VILLAGE AT HOME - LEARNER BOOKLET



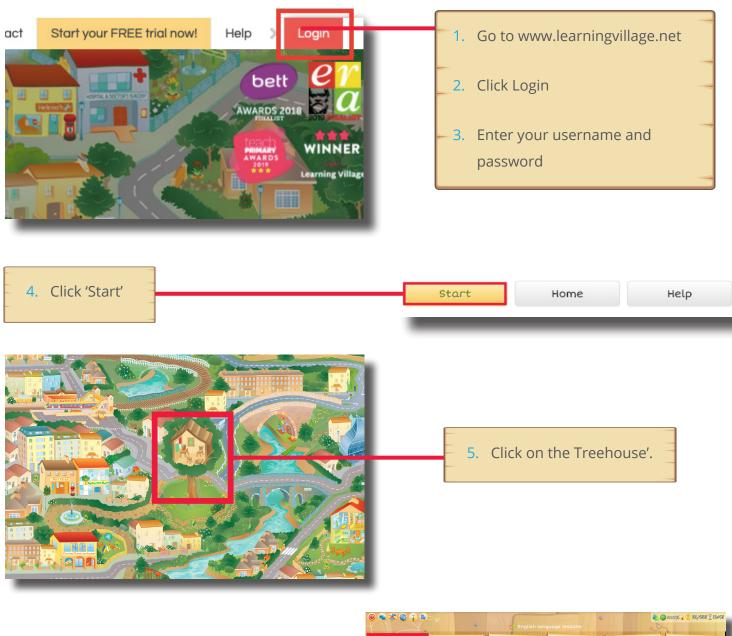


What do I need?

- Browser: Chrome
- Computer with audio or a headset



How to use the Learning Village at home



6. Click on your lesson





How do I learn?

1. ASSESS



2. LEARN



Take an assessment or press:



Look at the Learn page

1. Listen



- 2. Read aloud (record)
- 3. Compare

Hide all words: 🕖



1. Listen



2. Say or write



3. Compare 🕖



3. PRACTISE

Use the practice games and assess

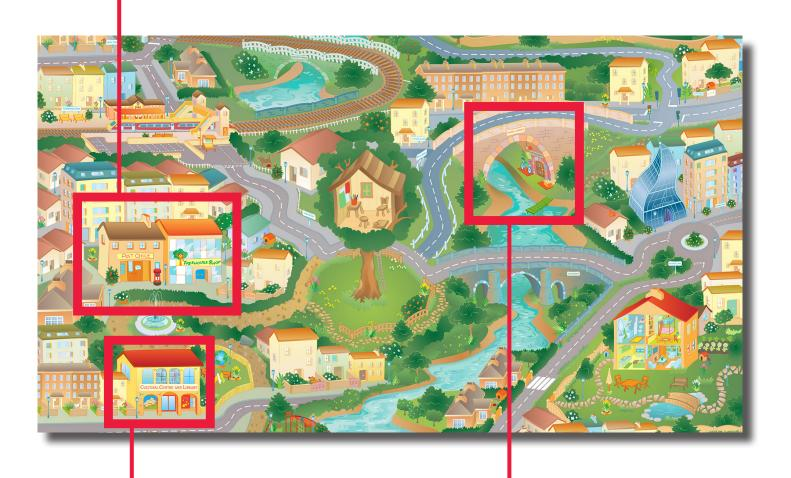




Explore The Village!

This is the Post Office. Read your message here. Send a message to your teacher here.

Next to it is the Shop. See your secret hideaway upgrades here.



This is the Library. You will find special 'Priority lessons' here.

Under the bridge, there is **your** secret hideaway. You can put things in the hideaway.

THE VILLAGE

LOCATIONS



Tree house

C - 6



School

E - 5



Post Office

A - 7



Tree house shop

B - 7



Library

A - 7



Secret hideaway - gifts E - 6

BUTTONS



Phonics



Curriculum Content



Survival Language



Go to tree house

I don't know



Revision



Search



Listen





Listen slowly



Record

Exit



Listen to recording



Learn



Match



Spell/Sentence construction



Multi-match



Flip



Sort



Exit



Fullscreen



Play / stop music



Assess

Multiplayer



Go back



Leaderboard



Go to map




Settings



Tutorial



Translate



3

5

9





www.learningvillage.net +44 (0) 188 335 0035